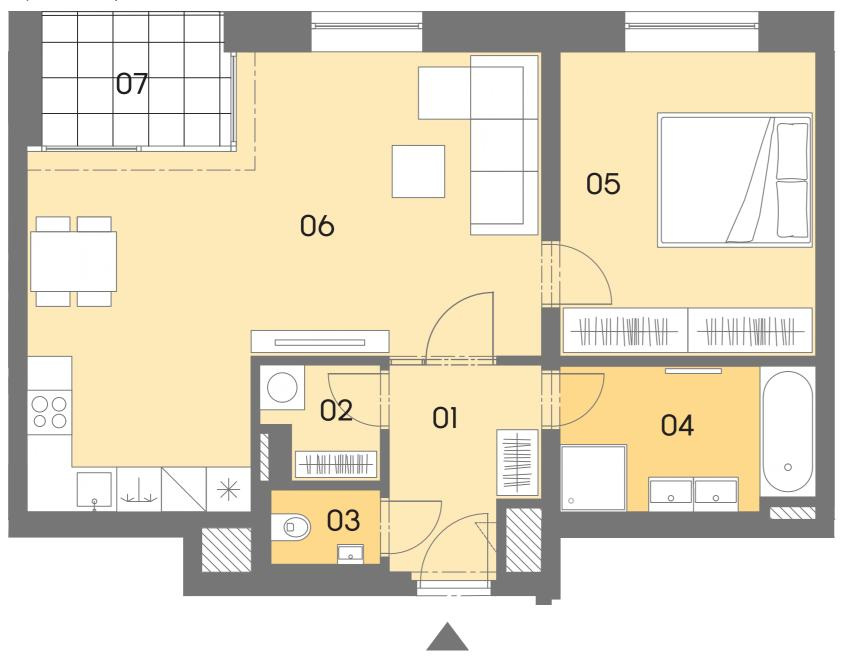
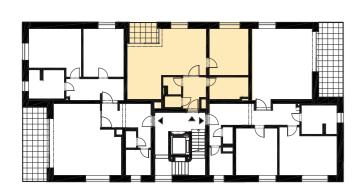
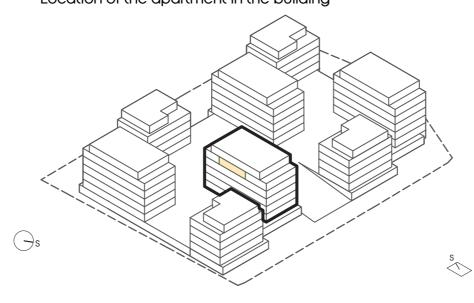
Layout of the apartment



Location of the apartment on the floor



Location of the apartment in the building





Dům Byt Typ Podlaží		A4.15 2+KK 5			
			01	CHODBA	5,20 m²
			02	KOMORA	2,20 m²
			03	WC	1,50 m²
04	KOUPELNA	6,60 m²			
05	LOŽNICE	30,70 m²			
06	OBÝVACÍ POKOJ + KUCH. KOUT	14,00 m²			
	PODLAHOVÁ PLOCHA BYTU	60,10 m²			
	PRODEJNÍ PLOCHA BYTU*	65,00 m²			
07	LODŽIE	4,50 m²			

WEB PAGE rezidenceamata.cz

REAL ESTATE AGENT

Kateřina Siwková +420 702 562 084 katerina@rezidenceamata.cz

*The method of calculating the sales area of flat is determined in accordance with Government Regulation No. 366/2013 Coll. This drawing has been processed for marketing and sales promotion purposes only. The shown floor plan of the apartment, including furniture and appliances, is illustrative and is not part of the sale. The Seller reserves the right to make any changes. This document cannot be interpreted as an offer to conclude a contract.